Weekly commentary

BlackRock.

March 14, 2022

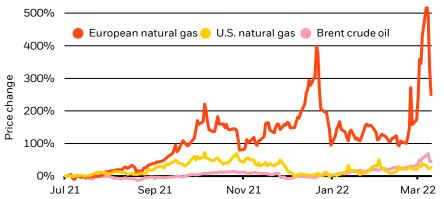
Ukraine war to cut growth, up inflation

- We see the Ukraine war reducing global growth, increasing inflation and putting central banks in a bind. We prefer developed stocks in the inflationary backdrop.
- Stocks led by European equities bounced from 2022 lows last week, as oil prices came off highs. The European Central Bank accelerated policy normalization.
- The Fed is set to raise its policy rate by 0.25% this week the first hike since the pandemic started. We still see a historically muted response to inflation.

The war in Ukraine has already caused a terrible human toll. We see it extracting a heavy economic price as well, mostly via higher energy costs. This is a major supply shock layered onto an existing one, and we see it resulting in higher inflation and lower growth, especially in the euro area. This puts central banks in a bind: Trying to contain inflation will be more costly, and they can't cushion the growth shock. We prefer developed equities in this inflationary environment.

Energy shock

U.S. and European energy prices, 2021-2022



Sources: BlackRock Investment Institute, with data from Refinitiv Datastream, March 2022. The lines show the changes in price of different commodities since July 1, 2021. European natural gas price based on European Energy Derivatives Exchange futures, U.S. based on MYM-Henry Hub Gas futures price. Oil price based on ICE-Brent crude futures.

The Ukraine war has caused a spike in energy prices, putting a damper on growth and exacerbating <u>supply-driven inflation</u>. Europe is most exposed. Natural gas prices have surged beyond 2021 peaks, as the red line in the chart shows, before reversing a bit last week. The big difference with 2021: High energy prices are now the *cause* of a downdraft in growth, whereas they were the *outcome* of strong growth then. The culprit is Europe's reliance on Russian gas in an already tight market. The powerful economic restart from the Covid-19 shock in 2021 had already exposed mismatches in the region's energy supply and demand. This was aggravated by a mix of geopolitical factors and weather-related supply disruptions just as European inventories were low. The recent surge in European energy prices has pushed the region's energy burden as a percentage of GDP to above levels reached in the early 1970s, we calculate, whereas the U.S. is still well below it. This is why we think the impact of the current energy shock for Europe could be on par with previous severe episodes such as the 1973 oil embargo.



Alex Brazier Deputy Head – BlackRock Investment Institute



Wei Li Global Chief Investment Strategist – BlackRock Investment Institute



Elga Bartsch
Head of Macro Research —
BlackRock Investment
Institute



Nicholas Fawcett

Member of the Economic and Markets Research Team– BlackRock Investment Institute

Visit BlackRock Investment Institute for insights on global economy, markets and geopolitics.

BlackRock Investment Institute Higher energy prices are a material, global shock. Europe is facing a large, stagflationary shock, in our view. Analysts are ratcheting down their growth forecasts and upping their inflation projections. This is not over, and we believe the European Central Bank (ECB) growth forecasts understate the shock's impact on growth. The U.S. is in a better spot, in our view. The shock is less than previous energy crises. The U.S. also has a larger growth cushion thanks to the strong restart's momentum – even if some of European weakness is bound to spill over.

How will policymakers respond to the poisonous combination of slowing growth and rising inflation? Central banks have to normalize policy as the economy no longer needs stimulus, we believe, so policy rates are headed higher. The ECB last week said it would phase out asset purchases and left the door open for a rate increase this year – the first in more than a decade. The U.S. Federal Reserve this week is expected to announce its first rate hike since the Covid shock, while the Bank of England and a slew of emerging market central banks are set to hold rates or raise them. We still see a historically muted cumulative response to inflation; more aggressive tightening would come at too high a cost to growth and employment. Central banks will be forced to live with inflation. But it's tough to see central banks coming to the rescue to halt a growth slowdown in the inflationary environment. Our conclusion: central banks are less likely to shape macro outcomes going forward. That leaves fiscal support. The war has raised the prospect of fiscal stimulus to achieve energy security and up defense outlays, but we see this taking time.

The imminent hit to growth has reduced the risk that central banks slam the brakes to contain inflation. So what *are* the risks? In the short run, escalation of the war and more energy supply shocks are key catalysts for more risk-off market moves. We see a risk of inflation expectations becoming unanchored in the medium term, causing central banks to raise rates sharply. Energy prices are now *driving* growth, rather than being the result of it. This raises the specter of stagflation—something that was not in play before due to the economy's strong growth momentum.

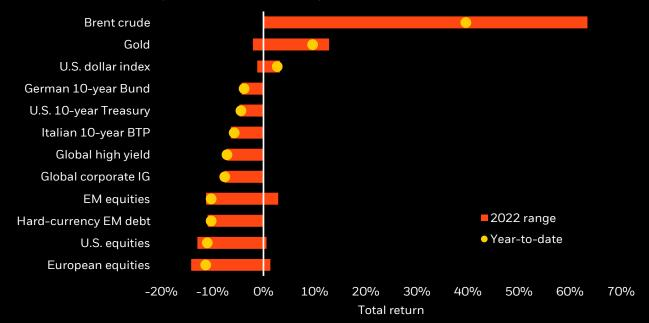
What does this mean for investments? We prefer to take risk in DM equities against the inflationary backdrop of negative real bond yields. We expect the global energy shock to hurt corporate earnings, especially in Europe. Recent market declines reflected this, we believe, and the region's stocks are highly geared toward global growth. We stay underweight government bonds. They are <u>losing their diversification benefits</u>, and we see investors demanding greater compensation for holding them amid higher inflation and larger debt loads. Within the asset class, we prefer short-dated and inflation-linked bonds.

Market backdrop

Crude oil prices shot up to 14-year highs on supply concerns but then suffered their biggest one-day decline in almost two years. Equities followed suit, rebounding from plumbing new 2022 lows earlier in the week. The ECB said it would phase out asset purchases in the third quarter and left the door open for a rate increase this year. Peripheral bond spreads widened.

Assets in review

Selected asset performance, 2022 year-to-date return and range



Past performance is not a reliable indicator of current or future results. Indexes are unmanaged and do not account for fees. It is not possible to invest directly in an index. Sources: BlackRock Investment Institute, with data from Refinitiv Datastream as of March 10, 2022. Notes: The two ends of the bars show the lowest and highest returns at any point this year to date, and the dots represent current year-to-date returns. Emerging market (EM), high yield and global corporate investment grade (IG) returns are denominated in U.S. dollars, and the rest in local currencies. Indexes or prices used are: spot Brent crude, ICE U.S. Dollar Index (DXY), spot gold, MSCI Emerging Markets Index, MSCI Europe Index, Refinitiv Datastream 10-year benchmark government bond index (U.S., Germany and Italy), Bank of America Merrill Lynch Global High Yield Index, J.P. Morgan EMBI Index, Bank of America Merrill Lynch Global Broad Corporate Index and MSCI USA Index.

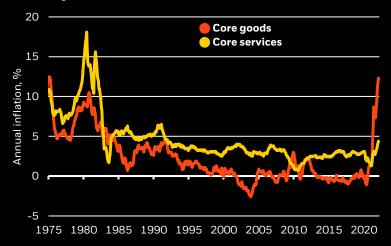
Macro insights

Inflation is at historical highs because of a supply shock triggered by the Covid-19 pandemic. The lockdowns and restrictions on activity led to a massive shift in consumer spending away from services, especially contact-intense ones, and toward goods. This sudden increase in demand for goods created supply bottlenecks that pushed up prices. The increase in good prices is far outpacing services inflation, as the chart shows.

The reopening of economies will alleviate some of the pressure, in our view. Case in point: Consumer price index data for the U.S. last week revealed a slight easing in goods inflation versus the previous month, even if the year-on-year rate is still edging up. That said, inflation is likely to stay elevated for some time for two main reasons. First, the Ukraine war and the West's move away from Russian energy is pushing up energy prices – as well as commodities and food prices. Second, this inflation is due to supply shocks, not excess demand, so central banks cannot do much about it. We expect them to live with inflation. See our macro insights.

Spending shift drives inflation

U.S. core goods and services CPI inflation, 1975-2022



Sources: BlackRock Investment Institute, U.S. Bureau of Labor Statistics, with data from Haver Analytics, March 2022. Notes: The orange and yellow lines show core goods and core services CPI inflation respectively, measured by the year-on-year percent change in prices

Investment themes

1 Living with inflation

- We expect central banks to carry on with normalizing policy. We see a reduced risk of them slamming on the brakes to deal with supply-driven inflation. Politically, it's easier to blame inflation on the Ukraine war and argue that monetary policy can do little about it, in our view.
- This means central banks are unlikely to come to the rescue to halt a growth slowdown by cutting rates. In addition, the risk of inflation expectations becoming unanchored has increased as inflation becomes more persistent.
- We believe the cumulative response to rising inflation will be historically muted. DM central banks have already demonstrated they are more tolerant of inflation.
- The Fed is poised to start hiking rates this week for the first time since the pandemic hit. The European Central Bank last week struck a hawkish tone, leaving the door open for a rate increase later this year. We expect it to adopt a flexible stance in practice, given the material hit to growth from higher energy prices.
- Investment implication: We prefer equities over fixed income and remain overweight inflation-linked bonds.

2 Cutting through confusion

- We had thought the unique mix of events the restart of economic activity, virus strains, supply-driven inflation and new central bank frameworks could cause markets and policymakers to misread the current surge in inflation.
- · We saw the confusion play out with the aggressively hawkish repricing in markets at start the year.
- The Russia-Ukraine conflict has aggravated inflation pressures and has put central banks in a bind. Trying to contain inflation will be more costly to growth and employment, and they can't cushion the growth shock.
- The sum total of expected rate hikes hasn't changed, even as markets have cooled expectations of higher rates in the near term.
- Investment implication: We have tweaked our risk exposure to favor equities at the expense of credit.

3 Navigating net zero

- Climate risk is investment risk, and the narrowing window for governments to reach net-zero goals means that investors need to start adapting their portfolios today. The net-zero journey is not just a 2050 story, it's a now story.
- Sustainability cuts across multiple dimensions: the outlook for inflation, geopolitics and policy. The green transition comes with costs and higher inflation, yet the economic outlook is unambiguously brighter than a scenario of no climate action or a disorderly transition. Both would generate lower growth and higher inflation, in our view.
- Risks around a disorderly transition are high particularly if execution fails to match governments' ambitions to cut
- We favor sectors with clear transition plans. Over a strategic horizon, we like sectors that stand to benefit more from the transition, such as tech and healthcare, because of their relatively low carbon emissions.
- Investment implication: We favor DM equities over EM as we see them as better positioned in the green transition.

Week ahead

March 15 China industrial output and retail sales; UK unemployment data

March 17 UK, Indonesia and Turkey rate decisions

March 16 Fed monetary policy meeting; Brazil rate decision

March 18 Russia rate decision

The U.S. Federal Reserve is expected to raise its policy rate for the first time since the Covid shock. The Bank of England (BoE) is set to announce its third hike, and a slew of emerging market central banks are set to hold rates or raise them. Both the Fed and BoE are keen to normalize policy rates back to pre-Covid settings. We don't expect them to go beyond that to try to squash high inflation as the costs to growth and employment would be too high. We see central banks living with inflation.

Directional views

Strategic (long-term) and tactical (6-12 month) views on broad asset classes, March 2022

Underweight	Neutral Overv	veight	Change in view Previous New
Asset	Strategic view	Tactical view	New
Equities	+2	+1	We added to our strategic equities overweight in February. The early 2022 selloff created an opportunity for long-term investors as we see the combination of low real rates, strong growth and reasonable valuations as favorable for the asset class. Incorporating climate change in our expected returns brightens the appeal of developed market equities given the large weights of sectors such as tech and healthcare in benchmark indices. Tactically, we are overweight equities amid solid economic fundamentals and historically low real rates.
Credit	-1	-1	We are underweight credit on a strategic and tactical basis against a backdrop of rising long-end rates and high valuations. We prefer to take risk in equities instead. Tactically, we remain overweight local-currency EM debt.
Govt bonds	-1	-1	We are strategically underweight nominal government bonds given their diminished ability to act as portfolio diversifiers with yields near lower bounds. We see the long-term outlook for the asset class challenged by rising term premium and our expectation of higher medium-term inflation than markets are pricing. We prefer inflation-linked bonds. Tactically, we recently reduced our underweight to U.S. Treasuries – we see the direction of travel for yields as higher but think the move is overdone for now. We prefer inflation-linked bonds for interest rate exposure and as a portfolio diversifier.
Private markets	Neutral		We believe non-traditional return streams, including private credit, have the potential to add value and diversification. Our neutral view is based on a starting allocation that is much larger than what most qualified investors hold. Many institutional investors remain underinvested in private markets as they overestimate liquidity risks, in our view. Private markets are a complex asset class and not suitable for all investors.

Note: Views are from a U.S. dollar perspective. This material represents an assessment of the market environment at a specific time and is not intended to be a forecast of future events or a guarantee of future results. This information should not be relied upon by the reader as research or investment advice regarding any particular funds, strategy or security.

Granular views

Six- to 12-month tactical views on selected assets vs. broad global asset classes by level of conviction, March 2022

Underweight

Neutral

Overweight



	Asset	Underweight	Overweight	
	Developed markets			We increased our overweight on developed market equities last month after this year's pullback. The market's view of rate hikes is overly hawkish, in our view. Solid growth and low real yields support more attractive valuations.
	United States			We raised our overweight in U.S. equities last month due to still strong earnings momentum. We do not see policy normalization posing significant headwinds.
Fixed Income	Europe			We increased our overweight in European equities last month given attractive valuations. We believe the market's view of euro area rate hikes is particularly excessive.
	UK			We are neutral UK equities. We see the market as fairly valued and prefer European equities.
	Japan			We are overweight in Japanese equities. We see a global cyclical rebound boosting earnings growth following underperformance in 2021.
	China			We stay moderately positive on Chinese equities as we see a shift to a slightly easier policy. We expect the regulatory clampdown to last but not intensify.
	Emerging markets			We are neutral EM equities and prefer DM equities, given more challenged restart dynamics and tighter policies in EM.
	Asia ex-Japan			We are neutral Asia ex-Japan equities. We prefer more targeted exposure to China relative to the broad region.
	U.S. Treasuries			We recently reduced our underweight to U.S. Treasuries given the yield surge so far this year. Over a longer horizon, we see higher yields as investors demand a higher premium for holding governments bonds.
	Treasury Inflation- Protected Securities			We stay overweight U.S. TIPS as we expect inflation to be persistent and settle at a higher level than pre-Covid. We prefer TIPS for interest rate exposure and diversifiers.
	European government bonds			We are underweight on government bonds. We see yields heading higher even as market pricing has adjusted sharply to price in an end of negative rates and beyond.
	UK gilts			We are neutral UK Gilts. We see UK policy rates rising before DM peers, yet believe market expectations of the subsequent pace are overdone amid constrained supply.
	China government bonds			We are overweight Chinese government bonds. Potentially easier monetary policy alongside the relative stability of interest rates and potential income brighten their appeal.
	Global investment grade			We stay underweight investment grade credit. We see little room for further yield spread compression and remain concerned about interest rate risk.
	Global high yield			We are neutral high yield. We do not see compression in high yield spreads yet still find the carry attractive. We prefer to take risk in equities.
	Emerging market – hard currency			We are neutral hard-currency EM debt. We expect it to gain support from the vaccine-led global restart and more predictable U.S. trade policies.
	Emerging market – local currency			We are modestly overweight local-currency EM debt on attractive valuations and potential income. Higher yields already reflect EM monetary policy tightening, in our view.
	Asia fixed income	disator of a reco		We stay overweight Asia fixed income. We find valuations in China compelling relative to risks. Outside China, we like Asian sovereigns and credit for income and carry.

Past performance is not a reliable indicator of current or future results. It is not possible to invest directly in an index. Note: views are from a U.S. dollar perspective. This material represents an assessment of the market environment at a specific time and is not intended to be a forecast or guarantee of future results. This information should not be relied upon as investment advice regarding any particular fund, strategy or security.

BIIM0322U/M-2076972-5/6

BlackRock Investment Institute

The <u>BlackRock Investment Institute</u> (BII) leverages the firm's expertise and generates proprietary research to provide insights on the global economy, markets, geopolitics and long-term asset allocation – all to help our clients and portfolio managers navigate financial markets. BII offers strategic and tactical market views, publications and digital tools that are underpinned by proprietary research.

General disclosure: This material is intended for information purposes only, and does not constitute investment advice, a recommendation or an offer or solicitation to purchase or sell any securities to any person in any jurisdiction in which an offer, solicitation, purchase or sale would be unlawful under the securities laws of such jurisdiction. The opinions expressed are as of March 14, 2022 and are subject to change without notice. Reliance upon information in this material is at the sole discretion of the reader. Investing involves risks.

In the U.S. and Canada, this material is intended for public distribution. In EMEA Until 31 December 2020, issued by BlackRock Investment Management (UK) Limited, authorized and regulated by the Financial Conduct Authority. Registered office: 12 Throgmorton Avenue, London, EC2N 2DL. Tel: + 44 (0)20 7743 3000. Registered in England and Wales No. 2020394, has issued this document for access by Professional Clients only and no other person should rely upon the information contained within it. For your protection telephone calls are usually recorded. Please refer to the Financial Conduct Authority website for a list of authorized activities conducted by BlackRock. From 1 January 2021, in the event the United Kingdom and the European Union do not enter into an arrangement which permits United Kingdom firms to offer and provide financial services into the European Union, the issuer of this material is:(i) BlackRock Investment Management (UK) Limited for all outside of the European Union; and(ii) BlackRock (Netherlands) B.V. for in the European Union, BlackRock (Netherlands) B.V. is authorized and regulated by the Netherlands Authority for the Financial Markets. Registered office Amstelplein 1, 1096 HA, Amsterdam, Tel: 020 - 549 5200, Tel: 31-20-549-5200. Trade Register No. 17068311 For your protection telephone calls are usually recorded. In Switzerland, for qualified investors in Switzerland: This document is marketing material. Until 31 December 2021, this document shall be exclusively made available to, and directed at, qualified investors as defined in the Swiss Collective Investment Schemes Act of 23 June 2006 ("CISA"), as amended. From 1 January 2022, this document shall be exclusively made available to, and directed at, qualified investors as defined in Article 10 (3) of the CISA of 23 June 2006, as amended, at the exclusion of qualified investors with an opting-out pursuant to Art. 5 (1) of the Swiss Federal Act on Financial Services ("FinSA"). For information on art. 8 / 9 Financial Services Act (FinSA) and on your client segmentation under art. 4 FinSA, please see the following website: www.blackrock.com/finsa. For investors in Israel: BlackRock Investment Management (UK) Limited is not licensed under Israel's Regulation of Investment Advice, Investment Marketing and Portfolio Management Law, 5755-1995 (the "Advice Law"), nor does it carry insurance thereunder. In South Africa, please be advised that BlackRock Investment Management (UK) Limited is an authorized financial services provider with the South African Financial Services Board, FSP No. 43288. In the DIFC this material can be distributed in and from the Dubai International Financial Centre (DIFC) by BlackRock Advisors (UK) Limited — Dubai Branch which is regulated by the Dubai Financial Services Authority (DFSA). This material is only directed at 'Professional Clients' and no other person should rely upon the information contained within it. Blackrock Advisors (UK) Limited - Dubai Branch is a DIFC Foreign Recognised Company registered with the DIFC Registrar of Companies (DIFC Registered Number 546), with its office at Unit 06/07, Level 1, Al Fattan Currency House, DIFC, PO Box 506661, Dubai, UAE, and is regulated by the DFSA to engage in the regulated activities of 'Advising on Financial Products' and 'Arranging Deals in Investments' in or from the DIFC, both of which are limited to units in a collective investment fund (DFSA Reference Number F000738). In the Kingdom of Saudi Arabia, issued in the Kingdom of Saudi Arabia (KSA) by BlackRock Saudi Arabia (BSA), authorized and regulated by the Capital Market Authority (CMA), License No. 18-192-30. Registered under the laws of KSA. Registered office: 29th floor, Olaya Towers – Tower B, 3074 Prince Mohammed bin Abdulaziz St., Olaya District, Riyadh 12213 – 8022, KSA, Tel: +966 11 838 3600. The information contained within is intended strictly for Sophisticated Investors as defined in the CMA Implementing Regulations. Neither the CMA or any other authority or regulator located in KSA has approved this information. The information contained within, does not constitute and should not be construed as an offer of, invitation or proposal to make an offer for, recommendation to apply for or an opinion or quidance on a financial product, service and/or strategy. Any distribution, by whatever means, of the information within and related material to persons other than those referred to above is strictly prohibited. In the United Arab Emirates this material is only intended for -natural Qualified Investor as defined by the Securities and Commodities Authority (SCA) Chairman Decision No. 3/R.M. of 2017 concerning Promoting and Introducing Regulations. Neither the DFSA or any other authority or regulator located in the GCC or MENA region has approved this information. In the State of Kuwait, those who meet the description of a Professional Client as defined under the Kuwait Capital Markets Law and its Executive Bylaws. In the Sultanate of Oman, to sophisticated institutions who have experience in investing in local and international securities, are financially solvent and have knowledge of the risks associated with investing in securities. In Qatar, for distribution with pre-selected institutional investors or high net worth investors. In the Kingdom of Bahrain, to Central Bank of Bahrain (CBB) Category 1 or Category 2 licensed investment firms, CBB licensed banks or those who would meet the description of an Expert Investor or Accredited Investors as defined in the CBB Rulebook. The information contained in this document, does not constitute and should not be construed as an offer of, invitation, inducement or proposal to make an offer for, recommendation to apply for or an opinion or guidance on a financial product, service and/or strategy. In Singapore, this is issued by BlackRock (Singapore) Limited (Co. registration no. 200010143N). This advertisement or publication has not been reviewed by the Monetary Authority of Singapore. In Hong Kong, this material is issued by BlackRock Asset Management North Asia Limited and has not been reviewed by the Securities and Futures Commission of Hong Kong. In South Korea, this material is for distribution to the Qualified Professional Investors (as defined in the Financial Investment Services and Capital Market Act and its sub-regulations). In Taiwan, independently operated by BlackRock Investment Management (Taiwan) Limited. Address: 28F., No. 100, Songren Rd., Xinyi Dist., Taipei City 110, Taiwan. Tel: (02)23261600. In Japan, this is issued by BlackRock Japan. Co., Ltd. (Financial Instruments Business Operator: The Kanto Regional Financial Bureau. License No375, Association Memberships: Japan Investment Advisers Association, the Investment Trusts Association, Japan, Japan Securities Dealers Association, Type II Financial Instruments Firms Association.) For Professional Investors only (Professional Investor is defined in Financial Instruments and Exchange Act). In Australia, issued by BlackRock Investment Management (Australia) Limited ABN 13 006 165 975 AFSL 230 523 (BIMAL). The material provides general information only and does not take into account your individual objectives, financial situation, needs or circumstances. In China, this material may not be distributed to individuals resident in the People's Republic of China ("PRC", for such purposes, excluding Hong Kong, Macau and Taiwan) or entities registered in the PRC unless such parties have received all the required PRC government approvals to participate in any investment or receive any investment advisory or investment management services. For Other APAC Countries, this material is issued for Institutional Investors only (or professional/sophisticated/qualified investors, as such term may apply in local jurisdictions). In Latin America, for institutional investors and financial intermediaries only (not for public distribution). This material is for educational purposes only it is your responsibility to inform yourself of, and to observe, all applicable laws and regulations of your relevant jurisdiction. The securities regulators of any country within Latin America have not confirmed the accuracy of any information contained herein. No information discussed herein can be provided to the general public in Latin America. In Mexico, these materials are being shared in the understanding that the addressee is an Institutional or Qualified investor as defined under Mexican Securities (Ley del Mercado de Valores).

©2022 BlackRock, Inc. All Rights Reserved. **BLACKROCK** is a trademark of BlackRock, Inc., or its subsidiaries in the United States and elsewhere. All other trademarks are those of their respective owners.

BlackRock

Not FDIC Insured • May Lose Value • No Bank Guarantee