

REVIEW OF INVESTMENT AND FINANCIAL MARKETS IN 2022 January 2023 Marketing Material

Six investment lessons from 2022

2022 reminded investors of a few home truths. Here are some key lessons we took away from a turbulent year.

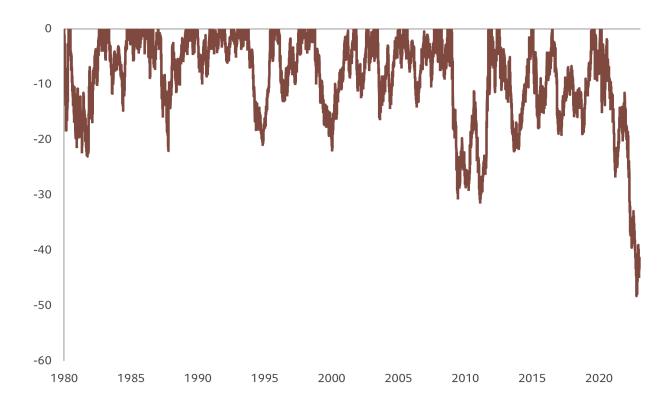
Lesson 1: Inflation hurts all financial assets.

Portfolios that had apparently been diversified suddenly weren't, while bonds proved to be anything but risk free.

After decades of lying dormant, inflation came back with a vengeance. And the world was reminded that it is bad for consumers, savers, the poor...and investors. Portfolios that had seemed to be sensibly diversified suddenly weren't while supposedly "safe" sovereign debt wasn't.

Figure 1 - Not so safe haven

US 30 year Treasury bond loss from all-time high, %



Source: Refinitiv, data covering period from 01.01.1980 to 09.01.2023.

Confronted with soaring inflation and a sharp tightening of monetary policy, both stock and fixed income markets sold off heavily. Correlations between equity and bond prices turned from very negative to record highs. Bonds fared as badly as equities normally do during an average recession – US 30 year Treasury bonds lost 44 per cent peak to trough while equivalent German bunds lost nearly 50 per cent, even more than they did during the high inflation era of the 1970s and 80s. That's because yields were a paltry 2 per cent when the sell-off started now, compared with around 10 per cent in the early 1970s.

Cash proved to be the only true diversifier, though double digit inflation also guaranteed a loss of purchasing power for those holding it.

Only real assets managed to buck the trend and even then only for a time. Commodities ended 2022 up some 7 per cent on the year and US property gained 10 per cent. But those gains mask some violent price swings. Since June, commodity prices have collapsed 30 per cent while residential real estate is in a tailspin everywhere.

Lesson 2: Central banks are taking no risks in reestablishing their inflation-fighting credibility.

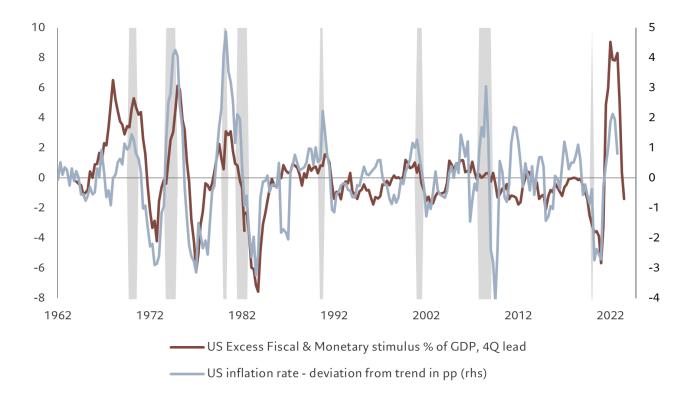
Six investment lessons from 2022 - Pictet Asset Management

Despite central bankers' firm assurances that inflation was a transitory phenomenon, it rose higher and lasted longer than anyone expected. The massive flows of fiscal and monetary stimulus in response to the pandemic were, in hindsight, clearly a policy blunder, similar to the mistakes that led to the Great Inflation of the 1970s. Policies intended to stabilise final demand instead triggered a massive demand overshoot at a time of significant capacity constraints. Inflation was an obvious and inevitable result – as orthodox economics predicted.

Persistent inflation, rising into double digits, threatened to de-anchor inflation expectations and to trigger a wage-price cycle. Central bankers realised their credibility was at stake.

Figure 2 - In excess

US excess monetary and fiscal stimulus (as % of GDP) and US consumer price inflation, year on year %, deviation from trend*



*Excess" fiscal stimulus is a measure of how much the government budget deficit exceeds the level consistent with the stage of the business cycle (i.e. the output gap - the difference between real GDP and real potential GDP); "excess" monetary stimulus is the deviation from trend of US M2 to potential nominal GDP; ** trend inflation rate is calculated using a H-P filter. Source: Revinitiv, Pictet Asset Management, data covering period from 01.01.1962 to 28.12.2022

A year ago, the market was pricing in only two rate hikes for 2022 in US and none in Europe. Fast-forward 12 months and the Fed has delivered 425 basis points of hikes, the ECB 250 bps. And they seem far from done. Monetary conditions have been tightened at the fastest pace since the 1980s, mortgage rates have surged and the risk of recession material. It's been brutal. So far,

Six investment lessons from 2022 - Pictet Asset Management

central bankers are managing to convince the markets they're taking inflation seriously. Economists expect US inflation to halve this year to some 4 per cent. More importantly, inflation expectations, as measured by the Fed's favoured 5year 5-year forward breakeven rate, have eased to 2.1 per cent from 2.3 per cent. But any sort of lapse, where inflation starts to rise again because of a premature easing, would be seriously damaging to their credibility. This, in turn, raises the risk that central banks will go too far with tightening and drag their economies into recession – which would cause a different sort of damage to their credibility.

Meanwhile, policy mistakes aren't limited to central bankers. The UK government's surprise September announcement of a GBP45 billion unfunded tax cut plan – one of the largest in history – triggered market panic and an epic crash of UK government bonds. The 30-year gilt dropped an unprecedented 8 per cent in one day. The Bank of England was forced into an emergency intervention to bail out the UK pension system, the government resigned and the incoming administration took note by replacing munificence with austerity. Which reminded central bankers that bond vigilantes are as powerful as ever.

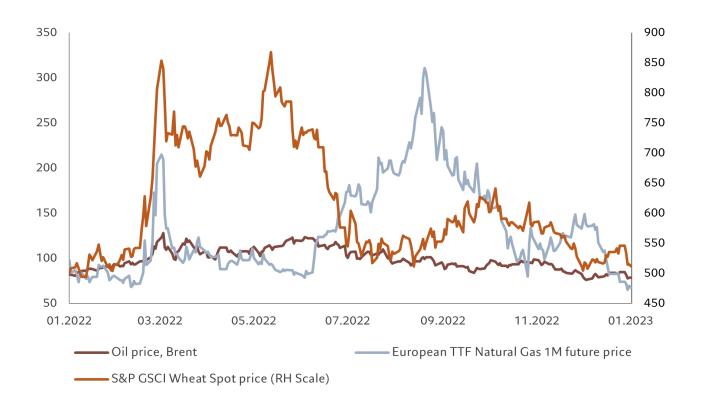
Lesson 3: Economies adapt surprisingly well.

They adjusted to the effects of the Ukraine war faster than people expected, while Covid seems to be having smaller long-term effects than feared.

Russia's invasion of Ukraine in February has been a generation-defining geopolitical shock. Markets and especially commodity markets reacted with panic and disbelief. But less than a year on, oil prices, European natural gas and wheat prices – commodities most directly impacted by the war – are all back to pre-war levels. And even though the situation on the ground hasn't improved and escalation remains a real risk, investors' attention has shifted elsewhere.

Economies, not least those in Europe, have shown a remarkable ability to cope with the shock. Demand for expensive fossil fuels dropped without undermining output – though a mild winter so far has helped. For instance, German industrial production and real GDP both managed to rise marginally over the year even as the country's gas imports dropped 30 per cent. Figure 3 - What went up also came down

Oil, natural gas and wheat prices, USD



Refinitiv, Pictet Asset Management. Data covering period from 06.01.2022 to 06.01.2023.

There's a similar story for the Covid pandemic, which is likely to have smaller long-term effects than seemed certain in the depths of lockdown. The expected surge in automation, digitalisation, the acceleration towards green transition and never-ending policy stimulus have proved to be somewhat wide of the mark. The online share of total retail sales, for instance, is back at its pre-Covid trend.

One obvious legacy of Covid-19 seems to have been a shift in the relative power of labour versus capital as the workforce has shrunk while firms reshored their production. There's also been a re-rating in the value of living space, as working from home and hybrid working models have become the new normal.

Lesson 4: Where you are affects how asset markets look.

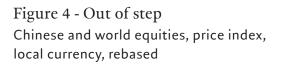
Regional effects are strong and currencies matter.

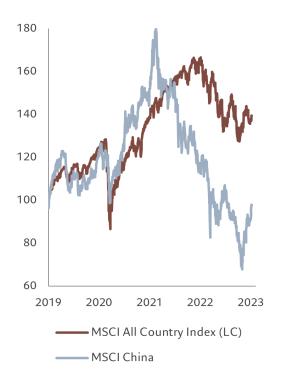
The year reminded investors that where they call home matters for their investment portfolios. For instance, UK and Japanese investors saw limited portfolio losses thanks to the significant outperformance of their local equity markets. At the same time, the depreciation of sterling and yen inflated the value of UK and Japan-based investors' foreign holdings. Meanwhile, in Europe, contrary to the US and China, equities have significantly outperformed government bonds.

Lesson 5: China stands apart

Chinese assets need to be considered separately from emerging markets and developed markets alike.

Chinese equities were hit by a triple whammy since they peaked in 2021. The government launched regulatory overkill on businesses, rigid zero Covid policy crushed demand, and the housing sector crashed. As a result, China's economic growth flagged and the country even saw deflation at a time when the rest of the world was struggling against rising prices.







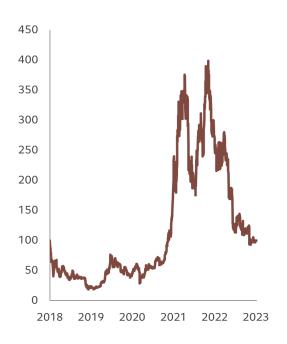
Then there was the flight of foreign investors. Clearly, given China's growing weight and importance in global markets and its frequently divergent macroeconomic policies, the country's stocks and bonds are both too big to ignore but also carry unique risks.

But Chinese exceptionalism doesn't make the country un-investable. The Peoples Bank of China is now cutting rates. Beijing has taken steps to stabilise the housing sector with a combination of subsidies, cheap financing and lighter regulation. President Xi has de-facto made a Uturn on zero Covid by opening the country's borders and scrapping mass testing and quarantine rules. Investors are taking notes - China's equities are surging. Valuations are back in neutral territory, with its stocks trading at a 30 per cent discount to global equities the discount was less than 10 per cent in early 2021. But to sustain these gains, Chinese corporations need to deliver on profit growth - which we expect to happen in 2023.

Lesson 6: Every bear market exposes new ways of losing money.

As Warren Buffett noted, it's only when the tide goes out that you discover who's been swimming naked. Now, as the flood of liquidity that was pumped into markets by central banks worldwide over the past decade starts to drain away, investors are starting to discover the difference between quality assets and specious ones. In some cases, these assets have been legitimate but priced at extreme valuations supported by little more than cheap money - particularly among some tech stocks. In others, it's hard to identify the underlying value, such as Bitcoin, which soared 10-fold during the pandemic, only to collapse later; or Non-Fungible Tokens, which seemed to be fuelled by fumes. And finally, there are the outright frauds, many of which are now being uncovered in the world of cryptocurrencies. All of these are being exposed as liquidity evaporates the discipline of monetary tightening can be brutal.

Figure 5 - Bittercoin Bitcoin price USD, rebased



Source: Refinitiv, Pictet Asset Management, data covering period from 05.01.2018 to 09.01.2023.

Written by



Luca Paolini Chief Strategist

Important legal information

This marketing material is issued by Pictet Asset Management (Europe) S.A.. It is neither directed to, nor intended for distribution or use by, any person or entity who is a citizen or resident of, or domiciled or located in, any locality, state, country or jurisdiction where such distribution, publication, availability or use would be contrary to law or regulation. The latest version of the fund's prospectus, Key Investor

Six investment lessons from 2022 - Pictet Asset Management

Information Document (KIID), annual and semi-annual reports must be read before investing. They are available free of charge in English on www.assetmanagement.pictet or in paper copy at the management company of the fund or at the office of the fund local agent, distributor or centralizing agent if any.

For Luxembourg domiciled funds, the management company is Pictet Asset Management (Europe) S.A., 15 avenue J.F. Kennedy, L-1855 Luxembourg. For Swiss domiciled funds, the management company is Pictet Asset Management SA, 60 Route des Acacias – 1211 Geneva 73.

The KIID is also available in the local language of each country where the compartment is registered. The prospectus and the annual and semi-annual reports may also be available in other languages, please refer to the website for other available languages. Only the latest version of these documents may be relied upon as the basis for investment decisions.

The summary of investor rights (in English and in the different languages of our website) is available <u>here</u> and at <u>www.assetmanagement.pictet</u> under the heading "Resources", at the bottom of the page.

The list of countries where the fund is registered can be obtained at all times from the management company, which may decide to terminate the arrangements made for the marketing of the fund or compartments of the fund in any given country.

The information and data presented in this document are not to be considered as an offer or solicitation to buy, sell or subscribe to any securities or financial instruments or services.

Information, opinions and estimates contained in this document reflect a judgment at the original date of publication and are subject to change without notice. The management company has not taken any steps to ensure that the securities referred to in this document are suitable for any particular investor and this document is not to be relied upon in substitution for the exercise of independent judgment. Tax treatment depends on the individual circumstances of each investor and may be subject to change in the future. Before making any investment decision, investors are recommended to ascertain if this investment is suitable for them in light of their financial knowledge and experience, investment goals and financial situation, or to obtain specific advice from an industry professional.

The value and income of any of the securities or financial instruments mentioned in this document may fall as well as rise and, as a consequence, investors may receive back less than originally invested.

The investment guidelines are internal guidelines which are subject to change at any time and without any notice within the limits of the fund's prospectus. The mentioned financial instruments are provided for illustrative purposes only and shall not be considered as a direct offering, investment recommendation or investment advice. Reference to a specific security is not a recommendation to buy or sell that security. Effective allocations are subject to change and may have changed since the date of the marketing material.

Past performance is not a guarantee or a reliable indicator of future performance. Performance data does not include the commissions and fees charged at the time of subscribing for or redeeming shares.

Any index data referenced herein remains the property of the Data Vendor. Data Vendor Disclaimers are available on assetmanagement.pictet in the "Resources" section of the footer. This document is a marketing communication issued by Pictet Asset Management and is not in scope for any MiFID II/MiFIR requirements specifically related to investment research. This material does not contain sufficient information to support an investment decision and it should not be relied upon by you in evaluating the merits of investing in any products or services offered or distributed by Pictet Asset Management.

Pictet AM has not acquired any rights or license to reproduce the trademarks, logos or images set out in this document except that it holds the rights to use any entity of the Pictet group trademarks. For illustrative purposes only.