Muzinich & Co. Corporate Credit Snapshot | July 2023

Muzinich & Co

KEY TAKEAWAYS

-In both the US and Europe, credit delivered mostly positive returns, with high yield and investment grade posting positive performance and government bonds declining on the back of higher rates. Emerging Markets (EM) returns were positive this month, largely due to the likelihood of a US soft-landing and the start of the easing cycle in Latin America with Chile's central bank cutting rates by 100 bps

-The US soft-landing narrative gained momentum with employment data continuing to show labor market resilience as inflation moved steadily back towards target

-Towards the end of July, the Federal Reserve (Fed) hiked policy rates by 25 basis points (bps), confirming a fully data-dependent approach going forward and striking a more dovish tone than at previous meetings

-The European Central Bank (ECB) also hiked by 25 bps—the more cautious narrative in Europe was driven by leading indicators suggesting an economic slowdown, and an expectation that inflation will decline meaningfully through the rest of the year

HIGH YIELD AND LEVERAGED LOAN TECHNICALS

US Retail Fund Flows

US\$1.3 billion in high yield inflows, US\$0.1bn billion in leveraged loan retail inflows MTD (through 07.31)

HY New Issuance*	US	EUROPE	Main Market Driver					
YTD	US\$102.3 bn	US\$34.6 bn	Macro: Good econor	nic data				
MTD	US\$6.7 bn	US\$4.1 bn	Micro: Solid high yield technical					
Loan New Issuance	* US		Default Rates**	US	EUR			
YTD	US\$158.5 bn		LTM	3.8%	3.0%			
MTD	US\$23.0 bn							

US New Issuance Names (500 mn and above) MTD

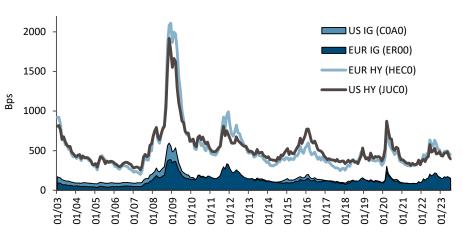
Seadrill Finance, Beacon Roofing Supply, Morgan Automotive Group, Coty Inc., Univision Communications, Brand Industrial Service, Arconic

US New Issuance Pipeline (Announced)

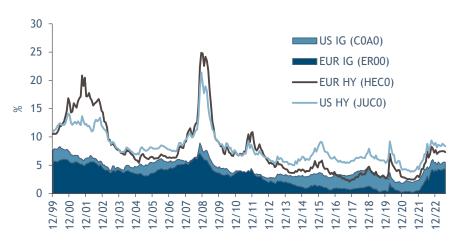
KDC/One Development, LifePoint Health, Veritext

<u>Note</u>: Reference to the names of each company mentioned in this communication is merely for explaining the investment strategy and should not be construed as investment advice or investment recommendation of those companies.

CORPORATE BOND SPREADS (STW) BY INDEX



CORPORATE BOND YIELDS (YTW) BY INDEX



Muzinich views and opinions are for illustrative purposes only and not to be construed as investment advice. Unless stated all data figures are sourced from Bloomberg as of July 31st, 2023. Full information on indices is provided on page 5. *JP Morgan for U.S. and Credit Suisse for Europe; European figures include non-Euro issues of European companies. Data as of July 31st, 2023. **Moody's Default Report as of June 30th, 2023. Most recent data available used.

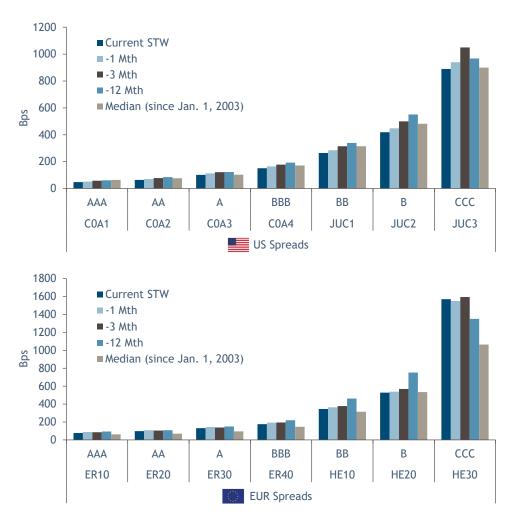
Muzinich & Co. Corporate Credit Snapshot | July 2023

Muzinich & Co

CORPORATE BOND SPREADS (STW) - July 31, 2023

	Index	Rating	Current STW	-1 Mth	-3 Mth	-12 Mth	Median (since Jan. 1, 2003)
US	C0A0	IG	121	134	144	154	132
	JUC0	HY	397	424	470	481	462
	JUC4	BB/B	332	359	398	424	391
	C0A1	AAA	48	52	58	61	64
	C0A2	AA	64	71	78	85	77
	C0A3	А	102	113	122	123	103
	C0A4	BBB	151	165	178	193	172
	JUC1	BB	265	285	315	339	315
	JUC2	В	419	448	500	551	482
	JUC3	ССС	890	940	1050	968	900
EM	EMCL	All	253	274	311	366	310
EUR	ER00	IG	150	164	163	181	116
	HEC0	HY	451	464	492	580	432
	ER10	AAA	77	89	86	94	62
	ER20	AA	99	108	105	108	70
	ER30	А	132	145	139	150	96
	ER40	BBB	176	193	195	220	147
	HE10	BB	346	365	378	462	315
	HE20	В	528	539	569	752	534
	HE30	ССС	1571	1551	1595	1351	1065

CORPORATE BOND SPREADS (STW)



Muzinich views and opinions are for illustrative purposes only and not to be construed as investment advice. Unless stated otherwise all data is sourced by Bloomberg as of July 31st, 2023. Full information on indices is provided on page 5.

Muzinich & Co. Corporate Credit Snapshot | July 2023



MARKET PERFORMANCE % AND STATISTICS - July 31, 2023

		F	Performance Summary (%)			CI	Characteristics			Performance History (%, annualised)				
High Yiel	d	MTD	Pr. Mth	QTD	YTD	DTW (yrs)	YTW (%)	STW (bps)	1 Year	2 Year	3 Year	4 Year	5 Year	
JUC0	US HY	1.43	1.62	1.43	6.85	3.90	8.34	397	4.16	-1.92	2.09	2.33	3.24	
JC4N	US HY BB-B	1.23	1.35	1.23	6.16	3.98	7.67	331	3.45	-1.91	1.46	2.24	3.33	
HEC0	Euro HY	1.10	0.53	1.10	5.50	3.10	7.31	451	4.72	-3.40	0.87	0.40	1.26	
HEC5	Euro HY BB-B	1.14	0.64	1.14	5.86	3.22	6.78	400	4.92	-3.20	0.70	0.05	0.89	
Investme	ent Grade													
C0A0	US IG	0.43	0.28	0.43	3.68	6.88	5.53	121	-1.06	-6.88	-4.11	-0.31	1.76	
C4NF	US BBB Corporates	0.49	0.53	0.49	4.24	7.04	5.71	143	-0.13	-7.14	-3.69	-0.15	1.96	
ER00	Europe IG	1.00	-0.42	1.00	3.06	4.54	4.22	150	-3.49	-6.64	-3.48	-2.70	-1.03	
EN40	Europe BBB	1.03	-0.39	1.03	3.53	4.57	4.35	164	-2.84	-1.43	-0.96	-0.72	-0.58	
Governm	ents (7-10 Year Indices)													
G402	US Treasuries 7-10 Yrs	-0.59	-1.27	-0.59	1.01	7.43	3.97	1	-6.61	-7.93	-6.44	-1.76	0.58	
G4L0	UK Gilts 7-10 Yrs	1.28	-1.67	1.28	-2.05	7.22	4.24	-6	-14.03	-10.90	-8.32	-5.17	-2.71	
G4D0	German Fed Govt 7-10 Yrs	-0.14	-1.08	-0.14	1.76	7.60	2.39	-4	-10.85	-10.09	-6.94	-5.20	-2.79	
Equities														
S&P	S&P 500 incl. Dividends	3.21	6.61	3.21	20.64				12.99	3.79	13.69	13.25	12.18	
DAX	DAX Index	1.85	3.09	1.85	18.12	YTM (%)	Discour	nt Margin	21.97	2.86	10.13	7.78	5.13	
Loans							bps (3	Byr life)						
CS Levera	aged Loan Index	1.30	2.24	1.30	7.71	9.72	5	71	9.49	4.19	5.96	4.12	4.12	
CS Weste Loan Inde	rn European Leveraged ex	1.15	0.95	1.15	7.90	9.07	5	39	9.36	2.99	4.85	3.19	3.08	

Past performance is not a reliable indicator of current or future performance.

Muzinich views and opinions are for illustrative purposes only and not to be construed as investment advice. All performance, duration, yield and spread data sourced by Bloomberg as of July 31st, 2023. Full information on indices is provided on page 5. Index performance is for illustrative purposes only. You cannot invest directly in the index.

For Professional Clients/Qualified/Institutional & Accredited Investors Only Muzinich & Co. Corporate Credit Snapshot | July 2023

Muzinich & Co

CREDIT MARKET UPDATE

US:

US credit delivered mostly positive returns, with high yield and investment grade posting positive performance and Treasuries declining on the back of higher rates. We believe policy rates are now likely to be at—or close to—their peak, while a soft-landing scenario appears increasingly likely. The US soft-landing narrative gained momentum with employment data continuing to show labor market resilience as inflation moved steadily back towards target. At the end of the month, we saw a large amount of strong US data including Q2 GDP that came in well ahead of consensus. Muted primary issuance supported the risk-on mood this month as HY outperformed IG. Towards the end of July, the Federal Reserve (Fed) hiked policy rates by 25 basis points, confirming a fully data-dependent approach going forward and striking a more dovish tone than at previous meetings. This more cautious narrative was largely supported by demonstrated progress on taming inflation.

EUROPE:

European credit markets delivered mostly positive returns, with high yield and investment grade posting positive performance and European government bonds declining on the back of higher rates. We believe policy rates are now likely to be at—or close to—their peak. Towards the end of July, the European Central Bank (ECB) hiked policy rates by 25 basis points, confirming a fully data-dependent approach going forward. The more cautious narrative in Europe was driven by leading indicators suggesting an economic slowdown, and an expectation that inflation will decline meaningfully through the rest of the year. In Europe, preliminary July PMI (Purchasing Managers' Index) data showed further deterioration in both manufacturing and service sectors, with the European Composite dropping below expectations. German manufacturing was a notable disappointment. At the same time, the ECB Bank Lending Survey showed another reduction in both corporate and consumer lending, as financial conditions continue to tighten. Meanwhile, inflation remained stubbornly high with reported headline inflation ticking down only slightly in June and core inflation unchanged. The Eurozone Q2 GDP was slightly better than expected but reflects a lower growth outlook than in the US. is proceeding at different speeds. Korea's manufacturing data shows signs of recovery, and Japan's factory output is moving higher, with both regions benefitting from their large auto sectors. However, Taiwan lagged this month (even in the tech sector), particularly in relation to Korea. The CCP (Chinese Communist Party) Politburo's meeting at the close of the month eased some concerns that policy was not responding to a significant loss in growth momentum with an acknowledgment that the reopening recovery has been challenged by insufficient domestic and slowing external demand, thereby stressing the need to strengthen macro policy support and buffers for key sectors—presumably those more vulnerable to Western restrictions. Latin America is poised to reap the benefits of their early and aggressive hiking as inflation moves lower. Chile's central bank already started its easing cycle, cutting rates by 100 basis points, with Brazil's central bank expected to start cutting rates soon.

OUTLOOK

We continued to see a clear divergence in July between economic data from the US and from Europe with the US data once again broadly surprising to the upside and European data generally disappointing. Spreads were tighter and rates were range-bound, with the market relatively quiet given the time of year. As we appear to be approaching the end of the rate hiking cycles at both the ECB and the Fed, we believe credit markets can continue to perform strongly while maintaining a vigilant eye on potential future actions from the Bank of England and the Bank of Japan. The fear of interest rate-induced losses that spurred outflows from credit markets over the last 12-18 months is now starting to reverse. Yields continue to be attractive in our view—and outside of a few challenged sectors, corporates are in good shape and reporting positive earnings. As we continue to add diversification within our portfolios, we maintain that adding yield to a portfolio can help mitigate both rate and risk volatility.

EM:

Emerging Markets (EM) returns were positive this month. Throughout Asia, industrial recovery

Muzinich views and opinions are for illustrative purposes only and not to be construed as investment advice.

This material is not intended to be relied upon as a forecast, research, or investment advice, and is not a recommendation, offer or solicitation to buy or sell any securities or to adopt any investment strategy. The opinions expressed by Muzinich & Co. are as of July 2023 and may change without notice.

Muzinich & Co. Corporate Credit Snapshot | July 2023

Muzinich & Co

Important Information

- The following indices referenced in the snapshot are ICE BofA indices:
- JUC0 ICE BofA US Cash Pay High Yield Constrained Index
- JUC1 ICE BofA BB US Cash Pay High Yield Constrained Index;
- JUC2 ICE BofA Single-B US Cash Pay High Yield Constrained Index;
- JUC3 ICE BofA CCC and Lower US Cash Pay High Yield Constrained Index;
- JUC4 ICE BofA BB-B US Cash Pay High Yield Constrained Index;
- JC4N ICE BofA BB-B US Non-Financial Cash Pay High Yield Constrained Index;
- HEC0 ICE BofA Euro High Yield Constrained Index;
- HE10 ICE BofA BB Euro High Yield Index;
- HE20 ICE BofA Single-B Euro High Yield Index;
- HE30 ICE BofA CCC & Lower Euro High Yield Index;
- HEC5 ICE BofA BB-B Euro Non-Financial High Yield Constrained Index;
- COAO ICE BofA US Corporate Index;
- COA1 ICE BofA AAA US Corporate Index;
- COA2 ICE BofA AA US Corporate Index;
- COA3 ICE BofA Single-A US Corporate Index;
- COA4 ICE BofA BBB US Corporate Index;
- C4NF ICE BofA BBB US Non-Financial Corporate Index;
- ER00 ICE BofA Euro Corporate Index;
- ER10 ICE BofA AAA Euro Corporate Index;
- ER20 ICE BofA AA Euro Corporate Index;
- ER30 ICE BofA Single-A Euro Corporate Index;
- ER40 ICE BofA BBB Euro Corporate Index;
- EN40 ICE BofA BBB Euro Non-Financial Index;
- G4O2 ICE BofA 7-10 Year US Treasury Index
- G4L0 ICE BofA 7-10 Year UK Gilt Index
- G4D0 ICE BofA 7-10 Year German Government Index;
- EMCL ICE BofA US Emerging Markets Liquid Corporate Plus Index.

S&P 500 - The Standard & Poor's 500 Index (S&P 500) is an index of 500 stocks seen as a leading indicator of U.S. equities and a reflection of the performance of the large cap universe, made up of companies selected by economists. DAX - The German Stock Index is a total return index of 30 selected German blue chip stocks traded on the Frankfurt Stock Exchange. The equities use free float shares in the index calculation.

CS Leveraged Loan Index - The CS Leveraged Loan Index is designed to mirror the investable universe of US dollar denominated leveraged loan market. The index is rebalanced monthly on the last business day of the month instead of daily. Qualifying loans must have a minimum outstanding balance of \$100 million for all facilities except TL A facilities (TL A facilities need a minimum outstanding balance of US\$1 billion), issuers domiciled in developed countries, at least one year long tenor, be rated "5B" or lower, fully funded and priced by a third party vendor at month-end.

CS Western European Leveraged Loan Index - The CS Western European Leveraged Loan Index is designed to mirror the investable universe of the Western European leveraged loan market. Loans denominated in US dollar or Western European Currencies are eligible for inclusion. The index is rebalanced monthly on the last business day of the month instead of daily. Qualifying loans must have minimum outstanding balance of \$100 million (in local currency), issuers with assets located in or revenues derived from Western Europe, at least one year long tenor, be rated "5B" or lower, fully funded and priced by a third party vendor at month-end.

All performance, duration, yield and spread data downloaded from Bloomberg. Markit iBoxx USD Leveraged Loan (IBOXLTRI), S&P 500 incl. Dividends, and DAX figures from Bloomberg. You cannot invest directly into an index.

For Professional Clients/Qualified/Institutional & Accredited Investors Only Muzinich & Co. Corporate Credit Snapshot | July 2023

Muzinich & Co

Important Information

"Muzinich & Co.", "Muzinich" and/or the "Firm" referenced herein is defined as Muzinich & Co. Inc. and its affiliates. This material has been produced for information purposes only and as such the views contained herein are not to be taken as investment advice. Opinions are as of date of publication and are subject to change without reference or notification to you. Past performance is not a reliable indicator of current or future results and should not be the sole factor of consideration when selecting a product or strategy. The value of investments and the income from them may fall as well as rise and is not guaranteed and investors may not get back the full amount invested. Rates of exchange may cause the value of investments to rise or fall. Emerging Markets may be more risky than more developed markets for a variety of reasons, including but not limited to, increased political, social and economic instability; heightened pricing volatility and reduced market liquidity.

Any research in this document has been obtained and may have been acted on by Muzinich for its own purpose. The results of such research are being made available for information purposes and no assurances are made as to their accuracy. Opinions and statements of financial market trends that are based on market conditions constitute our judgment and this judgment may prove to be wrong. The views and opinions expressed should not be construed as an offer to buy or sell or invitation to engage in any investment activity, they are for information purposes only.

This document contains forward-looking statements, which give current expectations of future activities and future performance. Any or all forward-looking statements in this document may turn out to be incorrect. They can be affected by inaccurate assumptions or by known or unknown risks and uncertainties. Although the assumptions underlying the forward-looking statements contained herein are believed to be reasonable, any of the assumptions could be inaccurate and, therefore, there can be no assurances that the forward-looking statements included in this discussion material will prove to be accurate. In light of the significant uncertainties inherent in the forward-looking statements included herein, the inclusion of such information should not be regarded as a representation that the objectives and plans discussed herein will be achieved. Further, no person undertakes any obligation to revise such forward-looking statements to reflect events or circumstances after the date hereof or to reflect the occurrence of unanticipated events.

The content of this document is for information purposes and is directed at institutional, professional and sophisticated investors able to understand and accept the risks involved. It has been prepared using publicly available information, internally developed data and other sources believed to be reliable. It does not constitute an offer or solicitation to any person in any jurisdiction to purchase or sell any investment, nor does it constitute investment advice.

The material in this document is directed only at entities or persons in jurisdictions or countries where access to and use of this information is not contrary to local laws or regulations. The views expressed and the information contained in this document may be subject to change at any time without notice. Opinions and statements of financial market trends that are based on market conditions constitute our judgment and are subject to change without notice. Historic market trends are not reliable indicators of actual future market behaviour. This document is intended for the sole use of the intended recipients and its content may not be copied, published or otherwise distributed. Muzinich does not warranty this information and does not accept liability of any type for actions taken or not taken as a result of this information.

United States: This material is for Institutional Investor use only - not for retail distribution. Muzinich & Co., Inc. is a registered investment adviser with the Securities and Exchange Commission (SEC). Muzinich & Co., Inc.'s being a Registered Investment Adviser with the SEC in no way shall imply a certain level of skill or training or any authorization or approval by the SEC.

Issued in the European Union by Muzinich & Co. (Ireland) Limited, which is authorized and regulated by the Central Bank of Ireland. Company registration No. 307511. Registered address: 32 Molesworth Street, Dublin 2, D02 Y512, Ireland. Issued in Switzerland by Muzinich & Co. (Switzerland) AG. Registered in Switzerland No. CHE-389.422.108. Registered address: Tödistrasse 5, 8002 Zurich, Switzerland. Issued in Singapore and Hong Kong by Muzinich & Co. (Singapore) Pte. Limited, which is licensed and regulated by the Monetary Authority of Singapore. Registered in Singapore No. 201624477K. Registered address: 6 Battery Road, #26-05, Singapore, 049909. Issued in all other jurisdictions (excluding the U.S.) by Muzinich & Co. Limited. which is authorized and regulated by the Financial Conduct Authority. Registered in England and Wales No. 3852444. Registered address: 8 Hanover Street, London W1S 1YQ, United Kingdom. 2023-08-03-11603