28 February 2022

### Key Takeaway\*

- Global credit markets were dramatically impacted by the Russian invasion of Ukraine. If not for the war, February would have been all about rates
- The first half of the month was marked by increasing inflation concerns and fears that the Federal Reserve (Fed) would need to act aggressively to increase interest rates and withdraw stimulus. Once Russia invaded Ukraine, US Treasuries rallied
- The picture has changed radically for the ECB given developments in Ukraine and it is generally expected that the ECB will delay its plans to withdraw accommodation
- The G7 imposed restrictions on the Central Bank of Russia including disconnecting select Russian banks from the SWIFT financial messaging system and sanctioning key Russian leaders

## High Yield and Leveraged Loan Technicals

US Retail Fund Flows\*\*

\$8.1 billion in high yield outflows, \$5.5 billion in leveraged loan retail inflows MTD (through 02.28)

HY New Issuance**	US	EUROPE
YTD	\$33.5bn	\$10.2 bn
MTD	\$9.3 bn	\$3.7 bn
Loan New Issuance**	US	
YTD	\$98.9 bn	
MTD	¢40 0 hm	

Main Market Driver\*
Macro: Russia invasion of Ukraine; rates
Micro: Outflows, reduced issuance
Default Rates\*\*\*

US
EUR
LTM
1.3%
1.2

Default rates are dollar weighted. Through 02.28.22.Trailing 12 months.

US & European figures through February 28

US New Issuance Names (500 mn and above) MTD\*

McAfee, NCL Corp., Twitter Inc., AMC Entertainments, Scientific Games, Prince International, News Corp

# US New Issuance Pipeline MTD (Announced\*)

Bellring Brands Inc.,

Source: Muzinich

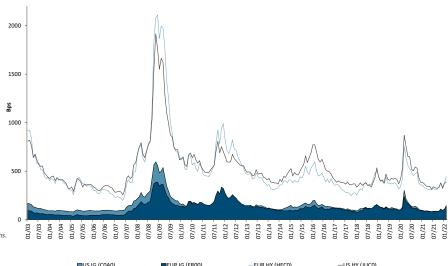
### Market Performance % and Statistics as of 2022-02-28

			Perforn	nance		Ch	aracteris	tics
High Yield	i	MTD	Pr.Mth	QTD	YTD	DTW	YTW	STW
JUC0 JC4N HEC0 HEC5	US HY Cash Pay Constr. US HY BB/B Non-Fncl. Constr. Euro HY Constr. Euro HY BB/B Non-Fncl. Constr.	-0.91 -0.86 -3.23 -3.23	-2.74 -2.85 -1.53 -1.54	-3.63 -3.69 -4.71 -4.72	-3.63 -3.69 -4.71 -4.72	4.47 4.58 3.74 3.82		390 353 450 428
Investment Grade								
C0A0 C4NF ER00 EN40	US Corp Master US Corporate BBB Non-Financial EMU Corp EMU Corp BBB Non-Financial	-2.18 -2.53 -2.65 -3.06	-3.13 -3.38 -1.32 -1.42	-5.24 -5.82 -3.93 -4.44	-5.24 -5.82 -3.93 -4.44	7.83 8.12 5.11 5.24	3.13 3.50 1.28 1.51	128 162 146 167
Governments (7-10 Yr Indices)								
G402 G4L0 G4D0	U.S. Treasuries 7-10 Yrs UK Gilts 7-10 Yrs German Fed Govt 7-10 Yrs	-0.38 -0.45 -1.21	-2.30 -2.62 -1.36	-2.67 -3.05 -2.56	-2.67 -3.05 -2.56	8.06 8.02 8.29	1.82 1.32 0.05	4 -3 -1
Equities								
S&P DAX	S&P 500 incl. Dividends DAX Index	-3.00 -6.53	-5.17 -2.60	-8.02 -8.96	-8.02 -8.96	Yield (%)	Discount	Margin
	ed Loan Index European Leveraged Loan Index	-0.50 -0.90	0.36 0.29	-0.14 -0.62	-0.14 -0.62	(3yr life) 4.27% 3.94%	450	life)

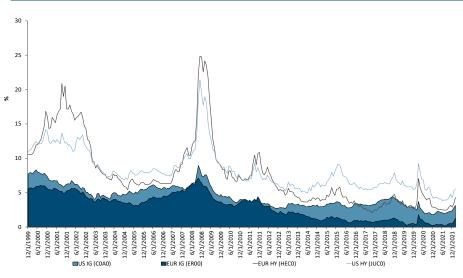
All performance, duration, yield and spread data downloaded from Bloomberg.

 ${\it Past performance is not indicative of future } results.$ 

## Corporate Bond Spreads (STW) by Index



## Corporate Bond Yields (YTW) by Index

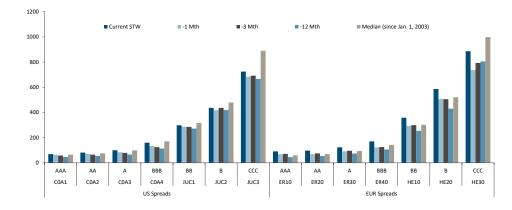


\*Muzinich & Co. views and opinions, not to be construed as investment advice. \*\*JP Morgan for U.S. and Credit Suisse for Europe; European figures include non-Euro issues of European companies. \*\*\*Moody's Default Report

2022-03-07-8153

### Corporate Bond Spreads (STW) as of 2022-02-28

US/EM	Index	Rating	Current STW	-1 Mth	-3 Mth	-12 Mth	Median (since Jan. 1, 2003)
	C0A0	IG	128	107	100	89	129
	JUC0	HY Constrained	390	374	380	369	462
	JUC4	BB/B	352	339	344	328	391
US Spreads	C0A1	AAA	69	64	58	46	65
	C0A2	AA	81	70	65	55	75
	C0A3	A	100	84	79	66	99
	C0A4	BBB	160	133	124	113	170
	JUC1	BB	298	286	285	272	316
	JUC2	В	436	418	436	419	479
	JUC3	CCC	724	684	692	666	889
EM Spreads	EMCL	Emerging Markets	354	283	295	253	309
EUR							
	ER00	IG	146	106	110	88	111
	HEC0	HY Constrained	450	374	381	331	419
EUR Spreads	ER10	AAA	91	68	71	45	59
•	ER20	AA	97	69	75	54	69
	ER30	A	123	91	96	74	94
	ER40	BBB	170	123	125	106	143
	HE10	BB	358	293	299	254	302
	HE20	В	586	506	505	430	521
	HE30	CCC	886	736	793	805	998



### Credit Market Update\*

US

War in Ukraine has dramatically impacted sentiment in the fixed income markets. If not for the war, February would have been all about rates. All of US fixed income was down this month with US investment grade (IG) posting the sharpest declines and Treasuries, while also negative, rallying toward month-end as investors fled to the relative safety of government bonds. The first half of the month was marked by increasing inflation concerns and fears that the Federal Reserve (Fed) would need to act aggressively to increase interest rates and withdraw stimulus. Investors were forecasting the Fed would increase rates by 50 bps. Once Russia invaded Ukraine, US Treasuries rallied. Both the IG and high yield (HY) new issue markets were open, albeit down from 2021 issuance levels. We have, however, seen increased concessions with new issues in both markets pricing wider reflecting the new environment. While spreads widened for both IG and HY corporates, HY spreads remain inside their long-term median while IG is trading at its long-term median.

#### Europe:

The Russian invasion of Ukraine trumped rates in February leading all segments of the European fixed income market to decline. In the first half of the month, rates drove returns as it was widely expected that given inflationary pressures, the European Central Bank (ECB) would be hawkish at its March meeting and announce an end to its asset purchase program and signal a willingness to raise rates. The picture has changed radically for the ECB given developments in Ukraine and it is generally expected that the ECB will delay its plans to withdraw accommodation. There was limited investment grade and high yield issuance in February and while there were some modest outflows, selling was very orderly. It is important to emphasize that Russia is a member of EM indices, generally issuing in US Dollars, and that the only Russian exposure in European indices are Euro denominated issues comprising only 0.15% of the broad European market (ICE BofA ML Euro HY Constrained Index - HECO).

#### EM:

Emerging Markets (EM) declined in February primarily as a function of geopolitical concerns leading up to Russia's invasion of Ukraine at the end of the month. In the first half of the month, EM returns were driven also by rates; given continued inflationary pressure and concerns that the Fed would need to act aggressively by increasing rates and withdrawing stimulus. However, following the Russian invasion, government bonds in the US and Europe rallied and oil prices rose as investors weighed the global economic implications of the war. Headlines have focused on the threat to global recovery from the Russian/Ukraine crisis—along with its potential to amplify other shocks—as the US and its allies have stepped up efforts to isolate Moscow. Russia has doubled interest rates and recent sanctions sent the ruble plunging. Meanwhile Russian bonds tumbled as investors braced for the possibility of the country defaulting on its debt for the first time since 1998 (Source: The Financial Times, 28 February 2022). Credit markets globally dropped on news of tightening sanctions, while the G7 imposed restrictions on the Central Bank of Russia including disconnecting select Russian banks from the SWIFT financial messaging system and sanctioning key Russian leaders.

# Disclaimer

### \*Muzinich & Co. views and opinions, not to be construed as investment advice.

The following indices referenced in the snapshot are BofA Merrill Lynch indices. BofA Merrill Lynch data downloaded from Bloomberg: JUC0 - BofA ML U.S. High Yield, Cash Pay, B Rated Constrained Index; JUC3 - BofA ML U.S. High Yield, Cash Pay, B Rated Constrained Index; JUC3 - BofA ML U.S. High Yield, Cash Pay, B Rated Constrained Index; JUC3 - BofA ML U.S. High Yield, Cash Pay, B Rated Constrained Index; JUC3 - BofA ML U.S. High Yield Constrained Index; JUC3 - BofA ML Euro High Yield, Cash Pay, BB/B Rated; HE30 - BofA ML Euro High Yield, Cash Pay, BB/B Rated; HE30 - BofA ML Euro High Yield, CC and Lower Rated; HE30 - BofA ML Euro High Yield, CC and Lower Rated; HE30 - BofA ML U.S. Corporates, AR Rated; COA3 - BofA ML EWU Corporates, AR Rated; ER30 - BofA ML EWU

All performance, duration, yield and spread data downloaded from Bloomberg. Markit iBoxx USD Leveraged Loan (IBOXLTRI), SRP 500 incl. Dividends, and DAX figures from Bloomberg. The content of this document is for information purposes and is directed at institutional, professional and sophisticated investors able to understand and accept the risks involved. It has been prepared using publicly available information, internally developed data and other sources believed to be reliable. It does not constitute an offer or solicitation to any person in any jurisdiction to purchase or sell any investment, nor does it constitute investment advice. The material in this document is directed only at entities or persons in jurisdictions or countries where access to and use of this information is not contrary to local laws or regulations. The views expressed and the information contained in this document may be subject to change at any time without notice. Opinions and statements of financial market trends that are based on market conditions constitute our judgment and are subject to change without notice. Historic market trends are not reliable indicators of actual future market behavior. This document is intended for the sole use of the intended recipients and its content may not be copied, published or otherwise distributed. Muzinich does not warranty this information, and does not accept liability of any type for actions taken or not taken as a result of this information. Past performance is not indicative of future performance. Investments are impacted by market conditions. Historic market trends are not reliable indicators of actual future market behavior. You cannot invest directly into an index. Issued in the European Union by Muzinich & Co. (Ireland) Limited, which is authorized and regulated by the Central by Muzinich & Co. (Switzerland) No. CHE-389.422.108. Registered address: 32 Molesworth Street, Dublia (2, DO2 Y512, Ireland. Issued in Singapore and Hong Kong by Muzinich & Co. (Singapore) Pte. Limited, which is